

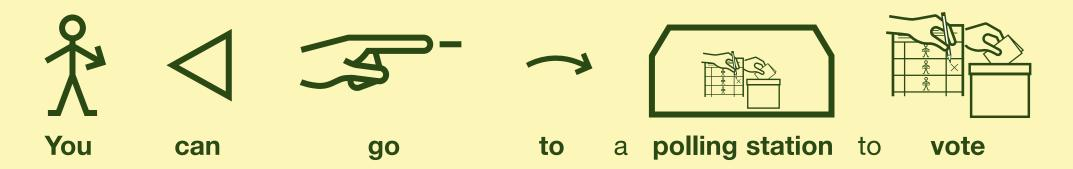





Voting

at the Polling Station

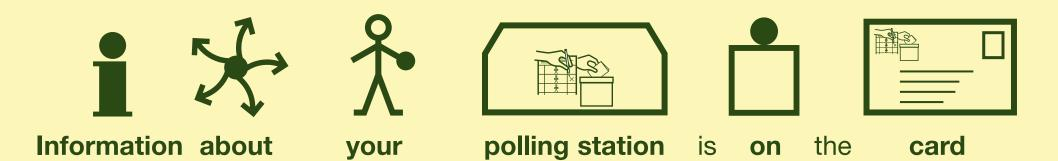





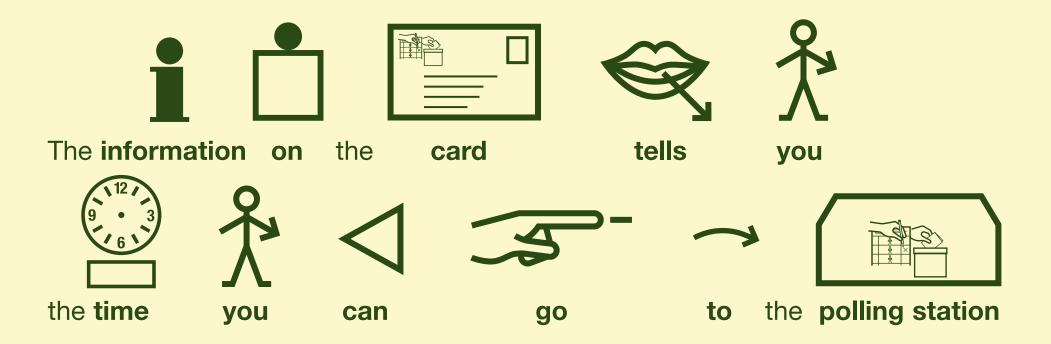


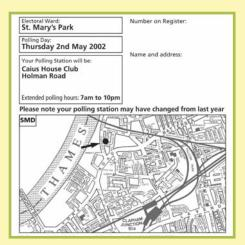


















On election day

you

can

go

to the polling station







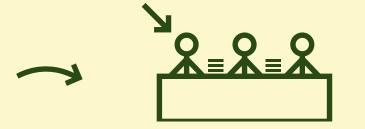


give

Å

your


voting card



S

must

to a member of staff











don't worry





can't find

your

card











your address





The **staff** will

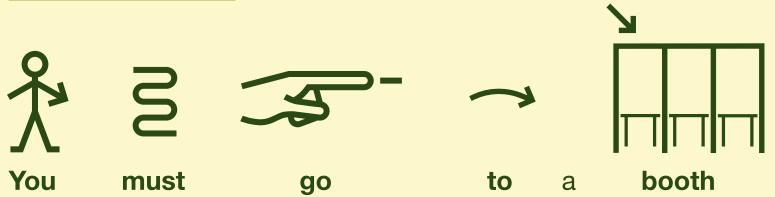
give


犬

1		
2 3		
3		
4		
5		

you a ballot paper










The **ballot paper** will **tell**

you a list of names of people









The ballot paper will tell

you

if the person is





You





vote

for a person

NAME

on the

L _ ≜ _ | list

can





You

must put a

put a cross in the box next to the person's name









1			
2			
3			
4			
5			











S



your

ballot paper

and



you





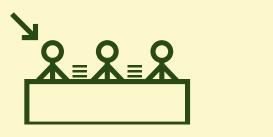


can

need



ask



a member of staff

if



You

you

h



help

19



Symbols have proved to be an effective way of making written information more accessible for some people with learning disabilities.

This booklet uses Makaton symbols with written text.

If you are a facilitator for someone who is a symbol or a sign user, please note the following general tips:

- Bear the individual in mind. Try to identify any concepts and symbols you think may be difficult for the person to understand. You may need to teach the meaning of these first.
- Using signs can also be helpful for people with learning disabilities to support the understanding of the text and the symbols.

Interpretation and translation into Makaton Symbols provided by The Makaton Charity (Registered Charity no 1119819)

Makaton Symbols © The Makaton Charity 2010 (Tel 01276 606760, Email info@makaton.org)

Designed and produced by the Corporate Communications Unit and the Electoral Registration Service Wandsworth Council, with the help of Members of the Battersea Social Education Centre.